

WHAT IS IT?

0

0

HOW DO WE USE IT?

0

0

0



0

HOW TO SUPPORT AT HOME

Ò

0



IF YOU HAVE QUESTIONS ~ YOU CAN ASK

YOUR **CHILD'S TEACHER**













DIBELS Dynamic Indicators of Basic Early Literacy Skills

A standardized set of measures used to assess early literacy and reading skills designed for the purpose of prevention of reading failure.





What skills are measured by DIBELS 8 and why are they important?

These critical skills are necessary for successful beginning reading:

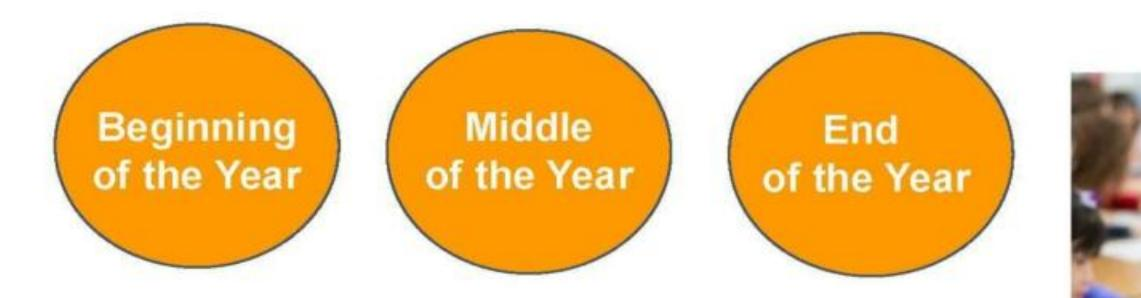
- phonemic awareness
- phonics
- fluency
- vocabulary
- comprehension



The measures include eight individual tests that focus on the big ideas and critical skills of beginning reading.

Letter naming fluency Phonemic segmentation fluency Nonsense Word Fluency Word reading fluency Oral Reading Fluency MAZE (Basic Comprehension) Oral Language Vocabulary

How often are students assessed?



School-wide Testing is Called "Benchmark Assessment"







DIBELS measures at each grade level

Measure	Grade K	Grade 1	Grade 2	Grade 3
Letter Naming Fluency	~	~		
Phonemic Segmentation Fluency	~	~		
Nonsense Word Fluency	~	~	~	~
Word Reading Fluency	~	~	~	~
Oral Reading Fluency		~	~	~
Maze (Basic Comprehension)			~	~



4TH & 5TH: → Oral Reading Fluency → MAZE



LETTER NAMING PHONEMIC AWARENESS


Letter naming fluency: Grades K-1

Basic Early Literacy Skill(s)

(Measure of risk)

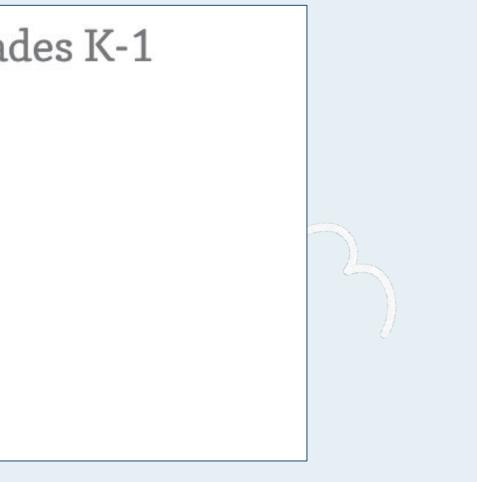
TaskStudent names letters for
60 seconds

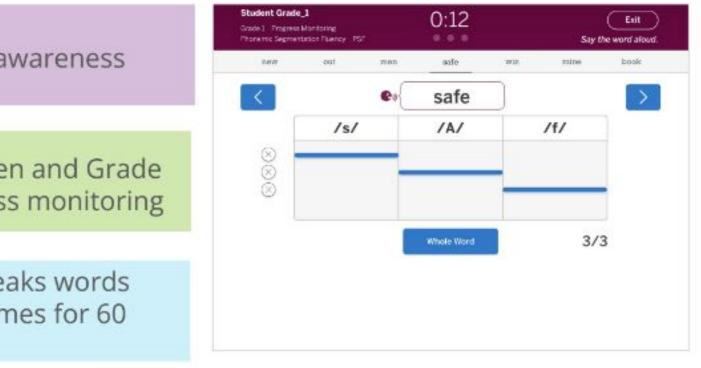
Most subtests are 60 seconds. MAZE is 3 minutes. They are designed to measure automatically.



Phonemic segmentation fluency: Grades K-1

Phonemic a
Kindergarte 1 & progress
Student brea into phonem seconds






WORD READING FLUENCY

Word read	ling fluency: Gra	ade	s K	-3			
Basic Early			t Grade_1 Progress Wontoning Sing Fluency - WRF		0:18		(Dit
Literacy Skill(s)	Accuracy and fluency	\otimes	to	the	more	in.	one
Eneracy Skin(3)		\otimes	this	по	was	R	from
		\otimes	we	15	for	be	tard
		\otimes	zich.	stocy	ket	path	hair
A DESCRIPTION OF A DESCRIPTION OF	Kindergarten to Grade 3	\otimes	below	sat	tisir	too	soud. se
Administered	U	\otimes	paint	when	C8.80	here	fact
	& progress monitoring	\otimes	1008	good	last	rest	send
			bogin	larges	wall	bit	music
		\otimes	she	today	pass	mother	year
	Student reads real words	\otimes	park	yes	draw	inside	powerful
Task	out of context for 60	\otimes	trip	west	many	broken	winter
	seconds	\otimes	stay	wood	color	because	free
	Seconds						
Upgrade	New measure						

Most subtests are 60 seconds. MAZE is 3 minutes. They are designed to measure automatically.






Nonsense word fluency: Grades K-3

- Alphabetic principle and phonics
- Kindergarten to Grade 3 & progress monitoring
- Student reads or sounds out nonsense words for 60 seconds
- Accounts for frequency of spelling patterns + increased complexity



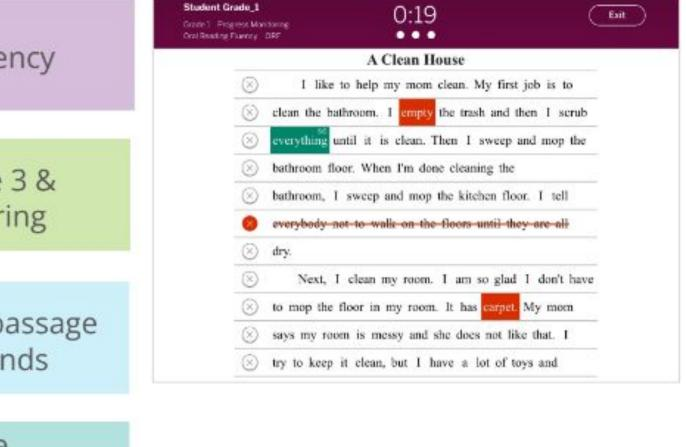
ORAL READING FLUENCY

Most subtests are 60 seconds. MAZE is 3 minutes. They are designed to measure automatically.



Oral reading fluency; Grades 1-5

Basic Early Literacy Skill(s)	Accuracy and flue
Administered	Grade 1 to Grade progress monitor
Task	Student reads a paraloud for 60 secon
Upgrade	Only requires one passage per bencl period



. hmark

COMPREH	ENSION

Maze: Grades 2-5

Basic Early Literacy Skill(s)	Reading compre
Administered	Grade 2 to Grad progress monit
Task	Student selects correct word fro options within 3
Upgrade	Formatted to su comprehension readers

Most subtests are 60 seconds. MAZI is 3 minutes. They are designed to measure automatically.



ehension

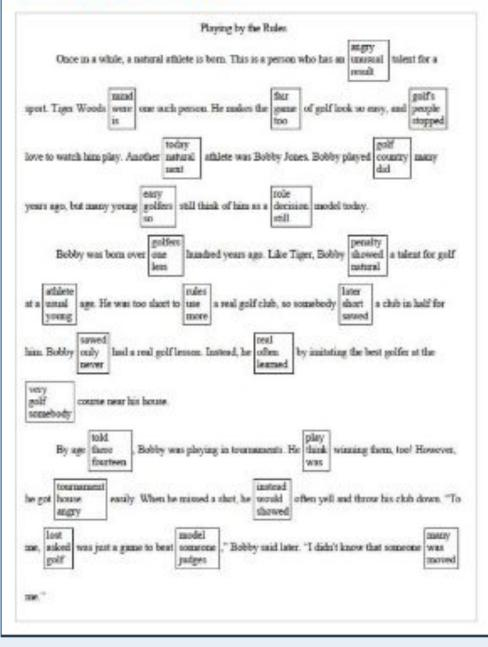
de 3 &

the om 3 3 minutes

upport i in young

Maze

DIBELS Next



Analyzing assessment data will:

- enable teachers to plan day to day instruction to meet individual student needs
- identify specific areas for improvement for all s
- identify students at risk



AMPLIFY OFFERS HOME CONNECT WEBSITE HOME CONNECT LETTER



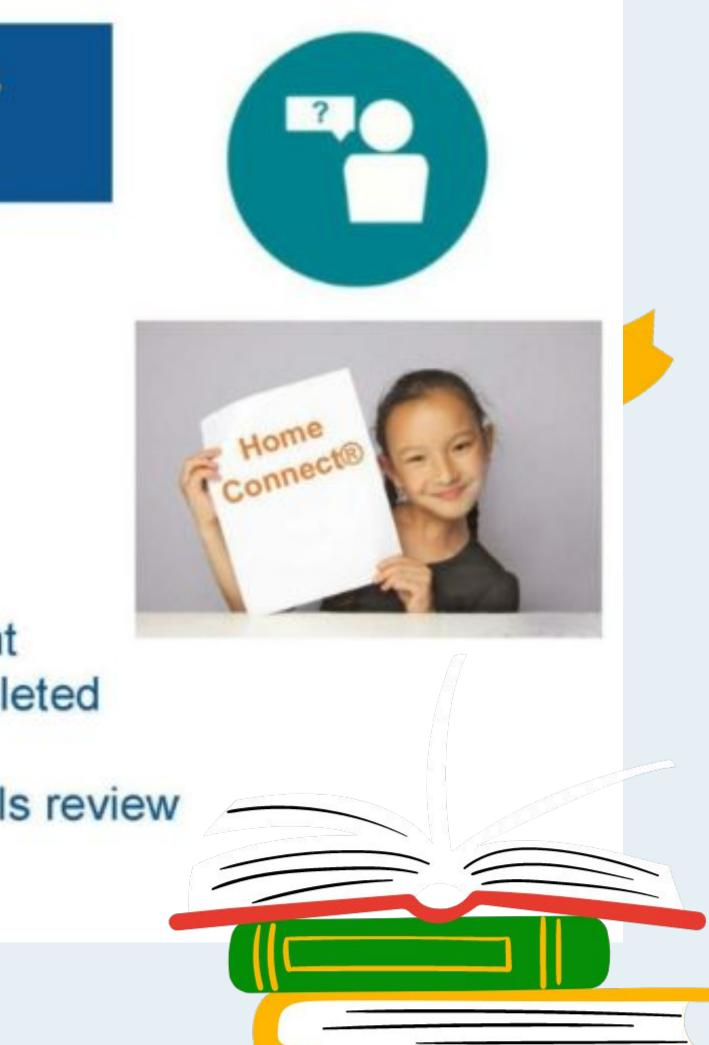
How will I be informed of my child's performance on DIBELS 8?


Amplify offers:

mCLASS[®] Home Connect[®] website

mCLASS[®] Home Connect[®] letters:

- will be sent home after each benchmark assessment
- contain results from Benchmark assessments completed during the current time of year for DIBELS 8
- contain a description of measure overviews and skills review
- activities to do at home to help develop skills.





What will I see on the Home Connect[®] letters?

Skills display on progress bars which indicate your child's performance on each measure.

What are the skills Traci should learn to become a good reader?



Phonemic Awareness

Hearing and using sounds in spoken words

We no longer measure Traci's phonemic awareness because students should have this skill by the middle of first grade.

Phonics

Knowing sounds of letters and sounding out written words, measured by DIBELS Next Nonsense Word Fluency (NWF)

Can your child... ...sound out simple words like van? (vvv...aah...nnn) ...easily read a list of two- and three-letter words?

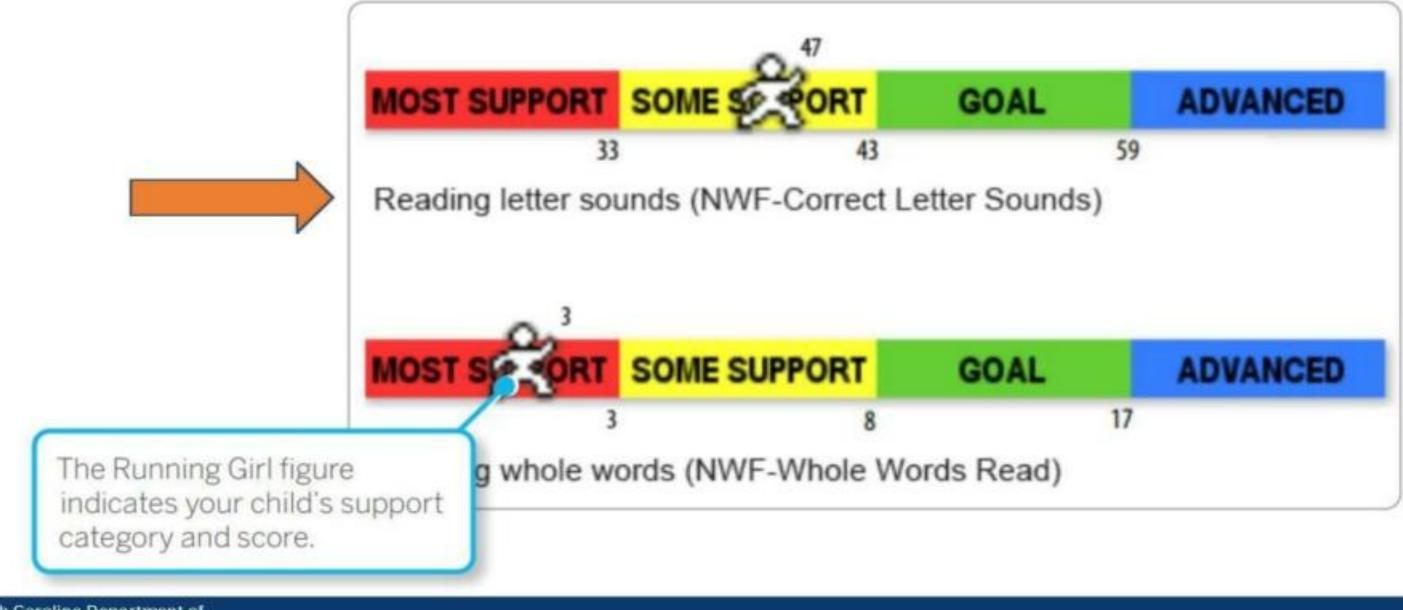


PUBLIC INSTRUCTION



What will I see on the Home Connect[®] letters?

The skill being measured displays beneath each bar. Use this information to help choose practice activities for your child on mCLASS[®] Home Connect[®] website.



North Carolina Department of JBLIC INSTRUCTION





Benchmark Categories

Status	Level	Likely to be performing at grade level at end of year?	Support Level
	Above Benchmark	Yes; negligible risk (90% or higher chance of meeting goal)	core
	At Benchmark	Yes; minimal risk (80% or higher chance of meeting goal)	core
	Below Benchmark	No; some risk (20% or higher chance of meeting goal)	strategic
	Well Below Benchmark	No; at risk (less than 20% chance of meeting goal)	intensive



Understanding mClass Benchmarks

All students in grades K-5 take a Universal Screening Assessment three times each year, beginning (B), middle (M), and end (E). The purpose of these assessments is to evaluate their foundational reading skills to determine if they need additional support. Below you will find the expectations for students at each benchmarking window. Your child's score in each subtest work together to generate an overall composite score.

Subtests	Kinder First Grade			2nd (2nd Grade 3rd Grade				4th Grade			5th Grade						
2	В	М	Е	В	М	E	В	М	E	В	М	E	В	М	E	В	М	E
Letter Naming Fluency	25	37	42	42	57	59												
Phonemic Awareness	5	29	44	31	43	45												
Correct Letter Sounds (Nonsense Word Fluency)	9	25	31	30	52	55	50	68	76	76	94	105	1					•
Words Read Correctly (Nonsense Word Fluency)	1	3	7	5	14	15	15	20	22	24	30	31						
Word Reading Fluency (sight words)	1	4	10	12	17	25	26	36	43	40	50	55						
Oral Reading Fluency (words correct)		•		10	21	39	49	78	94	73	105	114	87	121	125	103	122	137
Oral Reading Fluency (accuracy)				67	87	91	92	96	96	96	96	96	96	96	96	96	96	96
MAZE (Comprehension)							5	9	9.5	8	12	15.5	14.5	16.5	17	13.5	17	21

Home Connect[®] letters 2nd page

Activities for Traci

Even if you have just a few minutes each day, you may be surprised by how much you can help Traci learn to read. Here are some activities we recommend based on Traci's most recent mCLASS reading assessment. Most of these activities can be done just about anywhere. Feel free to change them a bit to match Traci's interests or to fit your schedule.



Where Traci needs support



Phonics

Knowing sounds of letters and sounding out written words

Beginning Sounds

Say, "Let's think of some words that start with the same sound. I'll say the first ones and we'll see if you can think of a color word that starts with the same sound." Say, "Pig, penguin, porcupine..."Ask your child to repeat your words before supplying another one. Then ask, "What sound do these words start with?" (Your child should say the sound p.) You may have to exaggerate the beginning sounds until your child gets the idea. Then ask, "What is a color word that begins with the same sound?" (pink, purple) Repeat with other beginning sounds.

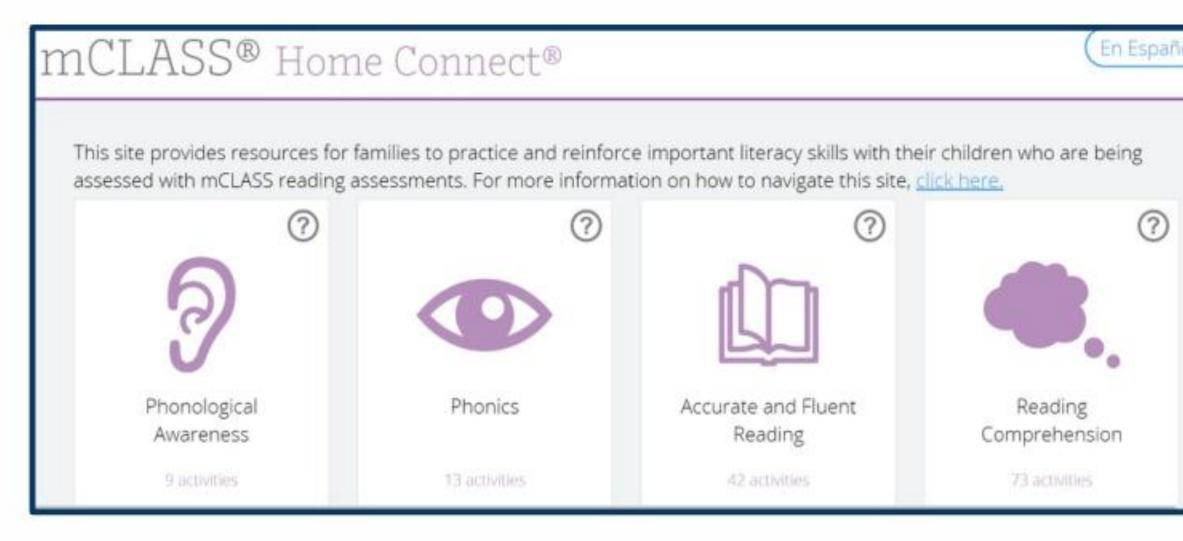
Start a Journal

Explain what a journal is and give examples of what types of things your child might write about, such as making a new friend, going someplace special, or experiencing something exciting at school. Provide an example by writing about your day. Ask your child to write about his or her day on the next page.

Traci Caldwell 2nd Grade, Beginning-of-Year Assessment

How can I use the mCLASS® Home Connect® website?

https://mclass.amplify.com/homeconnect/









Click below for written instructions on How To: Use mCLASS® Home Connect®

https://mclass.amplify.com/support_c enter/mCLASS_DN_HC_Site.pdf

Encourage your child to stay on task

Encourage your child to read nightly

Read with your child

How you can help?

Encourage completion of nightly homework